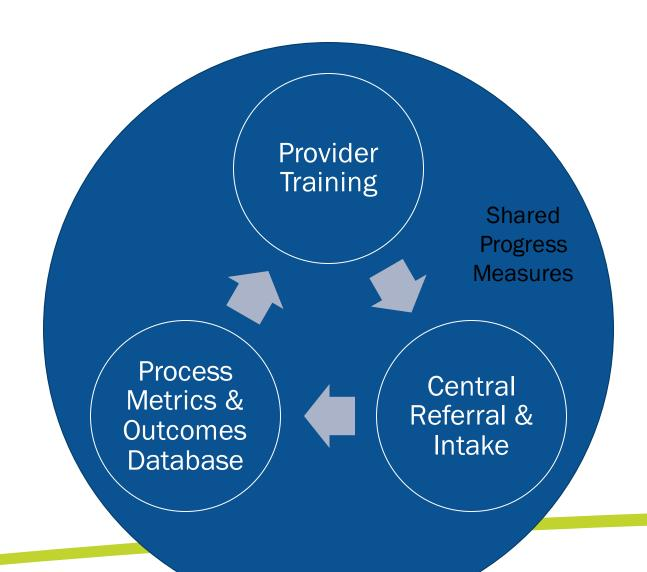




# 3 Inter-related Elements Informed by the Shared Progress Measures









# ➤ Development of Basic Elements of the CRIS questionnaire

- ➤ What does each agency need at intake/enrollment?
- Collapsing questions down to one form
- ➤ Identifying minimal necessary information for outward facing referral form & for eligibility criteria for algorithm logic
- ➤ Identifying other information needed at intake/enrollment
- ➤ Developing consent language for form (if needed)
- ➤ Agreement on final CRIS form
  - Collaborative Agreements for evidence-based HVAs to be a part of CRIS regardless of funding

\*See Example.....

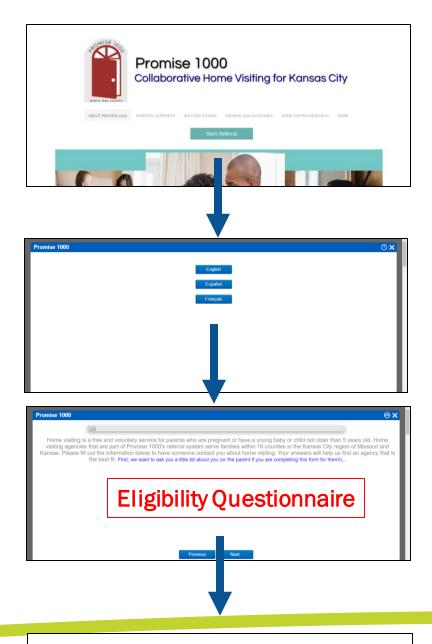




Round robin queue system that assigns referrals based on an agency's criteria (i.e. pregnant at enrollment, zip code/county, etc...)

Efficiently manages referrals and gets them reassigned appropriately when agencies and families don't match

Couple ways for referrals to get into CRIS



Agency is Emailed Referral Information



Qualified Agencies Appear Family Chooses Agency

### Agency Notified of Referral

# **Referral Emails**

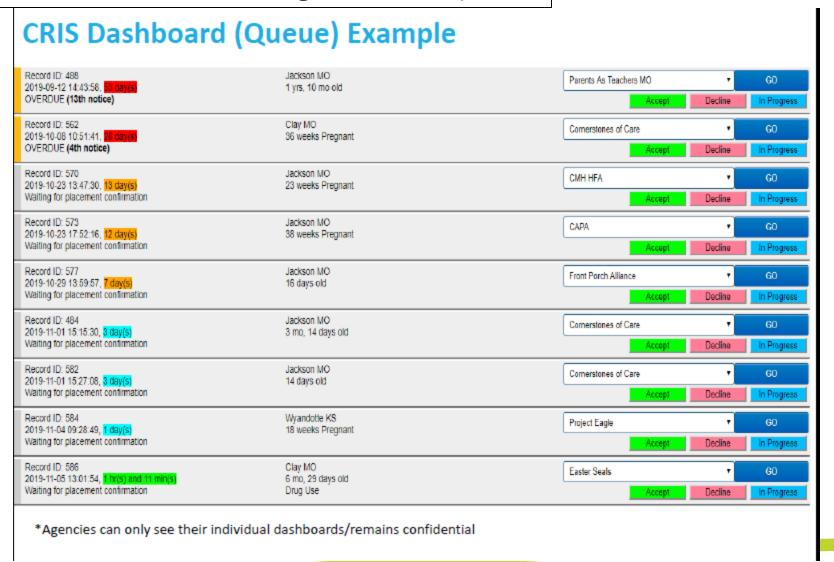
# Follow Up Email-(Every 7 days until accepted/declined)

l		accepted/declined)		
Other adults living in the home are employed	Yes	Employment Unemployed		
Income covers needs	Yes	Other adults living in the home are employed Yes		
Family and or Friends for Support	Ϊs	Income covers needs Yes		
Mother's Education Level	High School GED	Family and/or Friends for Support Yes		
Father's Education	High School GED	Mother's Education Level High School GED		
Moves Last 6 Months	2	Father's Education High School GED		
Serivce for Mental Health.	No	Moves Last 6 Months 2		
Depressed	No	Serivce for Mental Health. No		
Substance Abuse before knowledge of Pregnancy	Yes	Depressed No		
Drugs and/or alcohol creating a problem now or in the past	No	Substance Abuse before knowledge of Pregnancy Yes		
TANF	No	Drugs and/or alrohol creating a problem now or in the past No		
WIC	Yes	TANF	No	
SNAP (Food Stamps)	No	NIC Yes		
Medicaid	Ye	SNAP (Food Stamps) No		
Housing Benefits	No	Medicaid Yes		
Disability	No	Housing Benefits No		
No Benefits	No	Disability No		
int honesurves	0	No Benefits No		
		int_horsusys	<u> </u>	
Accept	Decline	Accept	Decline	In Progress

<sup>\*</sup>NOTE: These graphics do not represent all the questions asked on the referral form, but agencies receive all of the questions/answers.



### Promise 1000 Monitors Referrals to Make Sure Agencies are Responsive





#### \*Can click on the record ID# in the dashboard to see full referral form and progress notes

Record ID	186
Date	2017-12-22
County	Douglas KS
Zipcode	66210
Filled out By	Dad
Parents Name	TEST - Please IGNORE
Currently Pregnant	Yes
Gestational Age (weeks)	4
Prenatal Care	Yes
Attended(s) All Prenatal Appointments	No
First Time Parent	Yes
Mother's Age	4
Gross Income	0
Housing	Other
Race	Caucasian
English	Yes
Spanish	No
Chinese	No
German	No
French	No.
Vietnamese	No
Arabic	No
Somali	No.
Other	No
Mother's Insurance	Public
Child's Insurance	Public
Single	Yes
Married	No.
Divorced	No
Unmarried Partners	No
Widowed	No
Single Parent	Yes
Smokes	Yes
Employment.	Employed Part Time
Return to work after birth of the baby?	Yes - Full Time

istory				
Location	Status	Date		
Douglas County HFA	Unable to Place	2017-12-22 11:53:49		
Promise 1000	Initial email sent to jpreston@ldchealth.org	2017-12-22 11:51:05		
Douglas County HFA	Waiting for placement confirmation	2017-12-22 11:51:05		

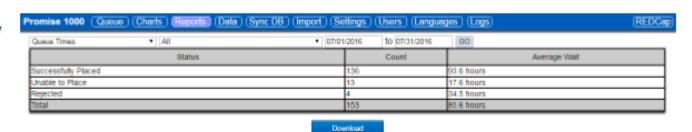
Full Referral Information & Demographics

#### Promise 1000 Monitors Referrals by Agency

# **CRIS** Reporting

- Transparency
- Statistics
- Percentages
- Queue Times

Cases: 157



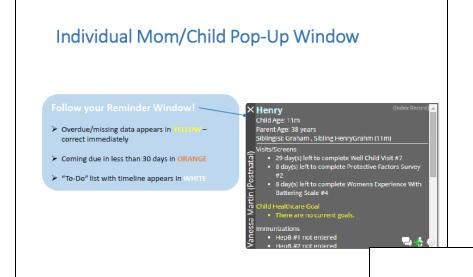
Promise 1000 Queue Charls Reports Data Sync DB Import Settings Users Languages (Logs REDCap Placement Stats ▼ A ▼ 07/01/2016 to 07/31/2016 GO Location Status Count Percent Unable to Place 7.6% Unassigned 12 TIES Successfully Placed 5.1% 7.0% Easter Seals Successfully Placed CMHHFA 17 10.8% Successfully Placed Cornerstones of Care Successfully Placed 4.5% Front Porch Alliance 5.4% Successfully Placed Child Abuse Prevention 4.5% Successfully Placed 5.1% Project Eagle Successfully Placed Parents As Teachers KS 10.2% Successfully Placed Start at Zero Successfully Placed 7.6% 10.2% 1ST Home Visit Location Successfully Placed Healthy Families America - Douglas Successfully Placed 1.3% The Family Conservancy - Early Head Start 3.8% Successfully Placed KCSL - Healthy Families America Successfully Placed 3.8% Platte County Health Special Deliveries Successfully Placed 0.6% Nurse Family Partnership Successfully Placed 5.1% Parents As Techers MO Successfully Placed 4.5% Healthy Families America - Wyandotte Successfully Placed 1.9% Status Total Unable to Place 7.6% Status Total Successfully Placed 145 92.4%

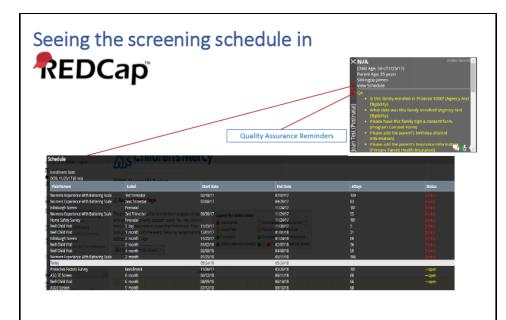
Download





### **Useful Customizations**





### Add Sibling/Additional Child Record

- Click green + in bottom right of reminder window
- Enter required information
- New record opens without duplication of parent info



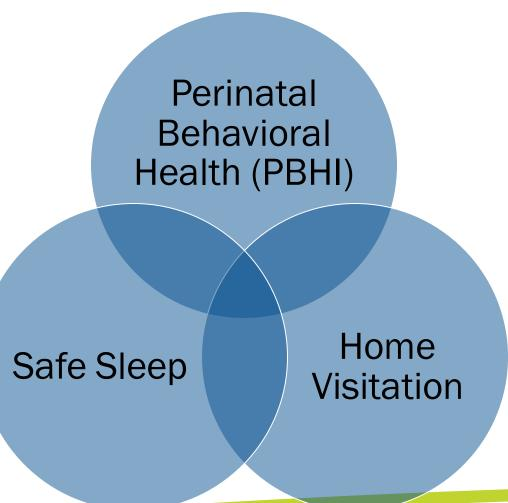




# **Generate Health- 3 Shared Measurement Systems**

Each System has:

Unique Partners + Overlap Partners





### **Perinatal Behavioral Health**

- System Developed
- St. Louis City Only
- Tracks Screening Results, Referrals
- Connected to Mental Health Board Bi-annual Reporting
- Demographics collected by Generate Health separate from results
- All partners can see each other's data (difficult to export agency's data)
- Partners sign annual MOU agreements
- No dashboarding capabilities

## **Safe Sleep Shared Measurement**

- Engaged funders and service providers to determine key metrics
- Compared 7 different regional surveys to determine key metrics.
- REDCap built and piloted by 4 partners
- Linked to reporting for FLOURISH Aligned Activities Partners
- Interest in statewide expansion
- Demographics collected in the database
- Partners have access to their data only and its easy to export their own data
- Partners sign a Business Associates Agreement with UMSL MIMH
- Generate Health signs a Data Sharing Agreement with UMSL MIMH for access to all data.

### **Home Visitation**

- Planning stages with the Home Visitation Collaborative
- Work Groups:
  - Data Work Group
  - Central Referral Intake Work Group
  - Provider Training Work Group
- Built by Promise 1000 & potentially available for adaption by Generate Helath
- Outstanding Question: How does community voice & expertise play into the planning phase for the central referral system?

